### **1-Phase Line Filters** https://www.schurter.com /PG84

# **FPBB RAIL**

## AC/DC Filter 2-Stage, DIN Rail Mounting, Overcurrent and Overvoltage Protection



Housing RI



Housing RI with Circuit Breaker



Housing TI

### Description

- Single-phase line filter in standard and medical versions
- 2-Stages filter
- Very high attenuation
- broadband
- Fuseholder
- Thermal circuit breaker
- Surge protection

### **Unique Selling Proposition**

- Slim filter for DIN-rail mounting or chassis mounting
- With fuse holder or circuit breaker for equipment
- With overvoltage protection
- Quick wiring with cage clamp terminals

## - I- -- I - - I - D

### See below: **Approvals and Compliances**

### **Characteristics**

- Protection against interference voltage from the mains Possible interferences generated in the equipment are strongly attenuated
- Especially designed for electric switch and control cabinets
- Suitable for use in equipment according to IEC/UL 62368-1
- Suitable for use in medical equipment according to IEC/UL 60601-1 (1 MOOP)
- Suitable for medical equipment intended for permanently connection to the mains

#### References

### Weblinks

pdf data sheet, html datasheet, General Product Information, Approvals, Distributor-Stock-Check, Detailed request for product, Microsite, Landing Page

Technical Data			
Ratings IEC	<u>1 - 16A @ Ta 40 °C / 250 VAC; 50 Hz</u> 48/250 VDC	Circuit Breakers	Acc. IEC/EN 60934, UL 1077, CSA 22.2 no. 235
Ratings UL/CSA	1 - 16 A @ Ta 40 °C / 125/250 VAC; 60 Hz 48/250 VDC		3 - 15 A Short circuit capacity Icn: 2000 A
Leakage Current Dielectric Strength	standard < 1 mA (250 V / 50 Hz) 1.7 kVDC between L-N		Climatic Category 05 / 060 / 21 acc. to IEC 60068-1
	2.7 kVDC between L/N-PE Test voltage (2 sec)	Fuseholder	1-pole, Shocksafe category PC2 acc. to IEC 60127-6 for fuse-links 5 x 20mm
Allowable Operation Tempe- rature	-40 °C to 100 °C	Rated Power Acceptance @ Ta 23 °C	5 x 20: 2.5W
Climatic Category	40/100/21 acc. to IEC 60068-1	Power Acceptance @ Ta >	Admissible power acceptance at higher
IP-Protection	IP20 IEC 60529	23°C	ambient temperature see derating cur-
Protection Class	Suitable for appliances with protection class I acc. to IEC 61140	20 0	Ves
Terminal	Spring cage terminals , 0.2 - 2.5 mm <sup>2</sup> , 24 - 12 AWG		Climatic Category 40 / 085 / 21 acc. to IEC 60068-1
Material	Plastics, black, UL 94V-0	Surge protection	320 VAC , 420 VDC , 0.4 W
	T lastics, black, OL 944-0	Line Filter	Standard and Industrial Version, IEC
			60939, UL 60939-3, CSA C22.2 no. 8 Technical Details
		MTBF	> 200'000h acc. to MIL-HB-217 F

#### **Approvals and Compliances**

Detailed information on product approvals, code requirements, usage instructions and detailed test conditions can be looked up in Details about Approvals

SCHURTER products are designed for use in industrial environments. They have approvals from independent testing bodies according to national and international standards. Products with specific characteristics and requirements such as required in the automotive sector according to IATF 16949, medical technology according to ISO 13485 or in the aerospace industry can be offered exclusively with customer-specific, individual agreements by SCHURTER.

## Approvals

The approval mark is used by the testing authorities to certify compliance with the safety requirements placed on electronic products. Approval Reference Type: FPBB Rail

Approval Logo	Certificates	Certification Body	Description
10	VDE Approvals	VDE	Certificate Number: 40047767
c <b>FL</b> us	UL Approvals	UL	UR File Number: E495089

## **Product standards**

Product standards that are referenced

Organization	Design	Standard	Description
IEC	Designed according to	IEC 60320-1	Appliance couplers for household and similar general purposes
IEC.	Designed according to	IEC 60939	Passive filters for suppressing electromagnetic interference
IEC	Designed according to	IEC 60127-6	Miniature fuses. Part 6. Fuse-holders for miniature fuse-links
(H)	Designed according to	UL 498	Standard for Attachment Plugs and Receptacles
(h)	Designed according to	UL 60939-3	Passive filters for suppressing electromagnetic interference
GE CSA Group	Designed according to	CSA C22.2 no. 42	General Use Receptacles, Attachment Plugs, and Similar Wiring Devices
CSA Group	Designed according to	CSA C22.2 no. 8	Electromagnetic interference (EMI) filters

## **Application standards**

Application standards where the product can be used

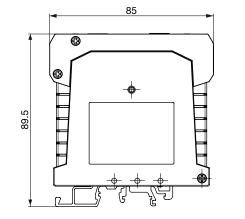
Organization	Design	Standard	Description
IEC.	Suitable for applications acc.	IEC/UL 62368-1	Audio/video, information and communication technology equipment - Part 1: Safety requirements
<u>IEC</u>	Suitable for applications acc.	IEC 60601-1	Medical electrical equipment - Part 1: General requirements for basic safety and essential performance

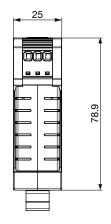
## Compliances

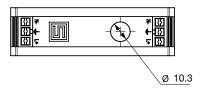
The product complies with following Guide Lines

IdentificationDetailsInitiatorDescriptionC €CE declaration of conformitySCHURTER AGThe CE marking declares that the product complies with the applicable requirements laid down in the harmonisation of Community legislation on its affixing in accordance with EU Regulation 765/2008.UKCA declaration of conformitySCHURTER AGThe UKCA marking declares that the product complies with the applicable requirements laid down in the British Amendment of Regulation (EC) 765/2008.UKCARoHSSCHURTER AGDirective RoHS 2011/65/EU, Amendment (EU) 2015/863Image: C = C = C = C = C = C = C = C = C = C		ic product complies wi	an following Calde Lines		
C C   requirements laid down in the harmonisation of Community legislation on its affixing in accordance with EU Regulation 765/2008.     UKCA declaration of conformity   SCHURTER AG   The UKCA marking declares that the product complies with the applicable requirements laid down in the British Amendment of Regulation (EC) 765/2008.     Image: RoHS   SCHURTER AG   Directive RoHS 2011/65/EU, Amendment (EU) 2015/863     Image: RoHS   SCHURTER AG   Directive RoHS 2011/65/EU, Amendment (EU) 2015/863     Image: RoHS   SCHURTER AG   The law SJ / T 11363-2006 (China RoHS) has been in force since 1 March 2007. It is similar to the EU directive RoHS.     Image: REACH   REACH   SCHURTER AG   On 1 June 2007, Regulation (EC) No 1907/2006 on the Registration, Evaluation, Authorization and Restriction of Chemicals 1 (abbreviated as	lde	entification	Details	Initiator	Description
RoHS   SCHURTER AG   Directive RoHS 2011/65/EU, Amendment (EU) 2015/863     China RoHS   SCHURTER AG   The law SJ / T 11363-2006 (China RoHS) has been in force since 1 March 2007. It is similar to the EU directive RoHS.     REACH   REACH   SCHURTER AG   On 1 June 2007, Regulation (EC) No 1907/2006 on the Registration, Evaluation, Authorization and Restriction of Chemicals 1 (abbreviated as	C	E	CE declaration of conformity	SCHURTER AG	requirements laid down in the harmonisation of Community legislation on
China RoHS   SCHURTER AG   The law SJ / T 11363-2006 (China RoHS) has been in force since 1 March 2007. It is similar to the EU directive RoHS.     REACH   REACH   SCHURTER AG   On 1 June 2007, Regulation (EC) No 1907/2006 on the Registration, Evaluation, Authorization and Restriction of Chemicals 1 (abbreviated as	UI	K A	UKCA declaration of conformity	SCHURTER AG	requirements laid down in the British Amendment of Regulation (EC)
REACH REACH SCHURTER AG 2007. It is similar to the EU directive RoHS.   REACH SCHURTER AG On 1 June 2007, Regulation (EC) No 1907/2006 on the Registration, Evaluation, Authorization and Restriction of Chemicals 1 (abbreviated as		HS	RoHS	SCHURTER AG	Directive RoHS 2011/65/EU, Amendment (EU) 2015/863
Evaluation, Authorization and Restriction of Chemicals 1 (abbreviated as		•	China RoHS	SCHURTER AG	
	RE	асн	REACH	SCHURTER AG	Evaluation, Authorization and Restriction of Chemicals 1 (abbreviated as
Medical Equipment SCHURTER AG Suitable for use in medical equipment according to IEC/UL 60601-1 (1 MOOP, 1 MOPP)	Y		Medical Equipment	SCHURTER AG	

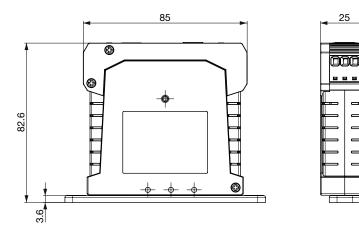
Dimension [mm] Housing RI

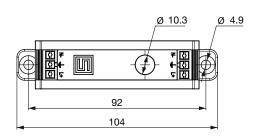


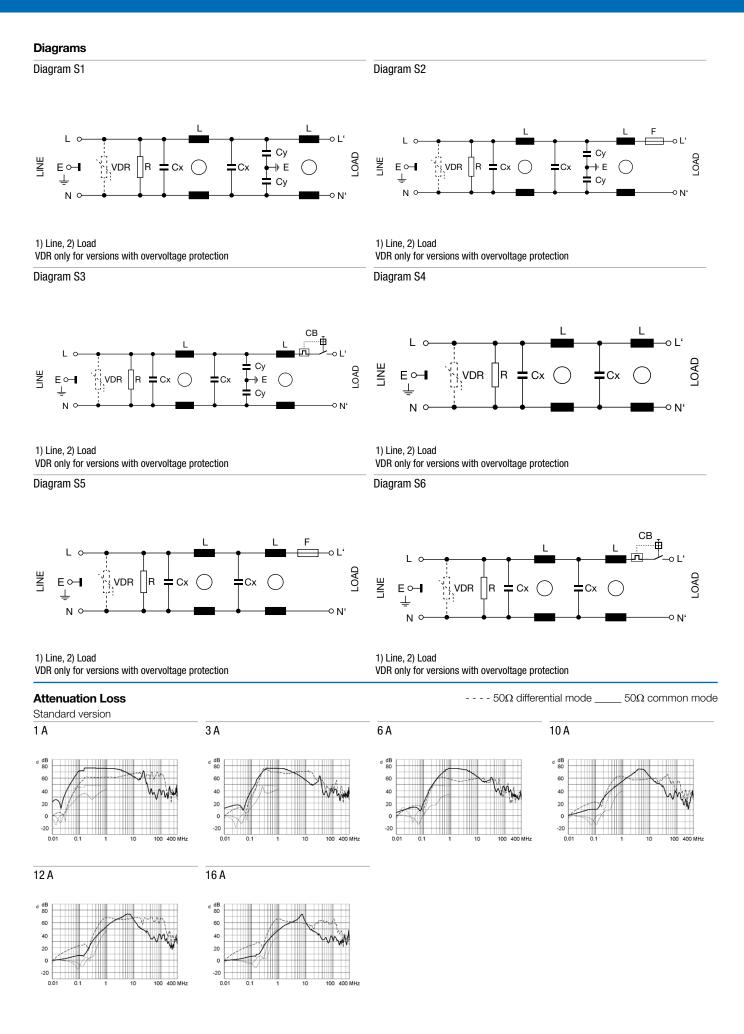


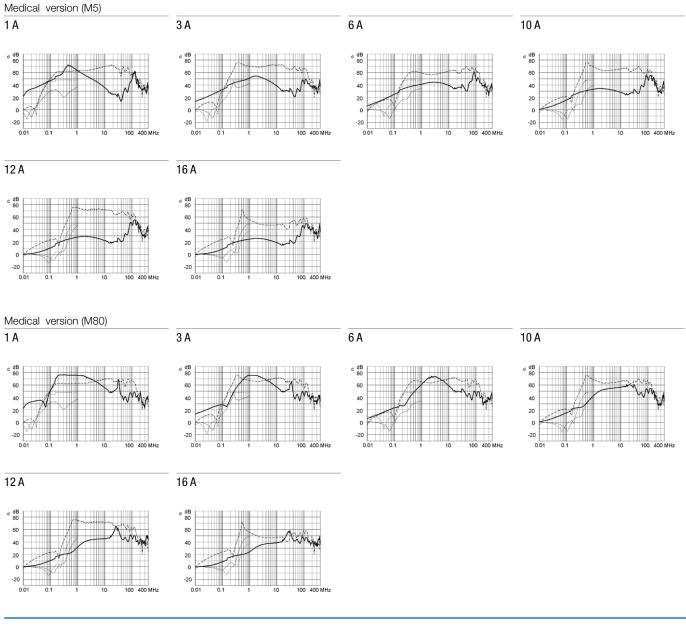


Housing TI









## All Variants

Rated current	Rated vol- tage	Rated vol- tage	Filter-Type	Lea- kage Current	Ri	Power Loss	Fusehol- der	Circuit- breaker for equipment	Surge protection	Dia- gram	Housing	Weight	Order Number
[A]	[VAC]	[VDC]		[mA]	<b>[m</b> Ω]	[W]						[g]	
1	250	250	Standard version	0.5	780	1.3	•		-	S2	RI	115	3-103-679
1	250	250	Standard version	0.5	770	1.3			-	S1	RI	115	3-103-673
1	250	250	Standard version	0.5	770	1.3			VDR	S1	RI	115	3-103-699
1	250	250	Standard version	0.5	780	1.3	•		VDR	S2	RI	115	3-103-705
1	250	250	Standard version	0.5	770	1.3			-	S1	TI	115	3-103-714
1	250	250	Standard version	0.5	780	1.3	•		VDR	S2	TI	115	3-103-736
1	250	250	Medical Version (M5)	0.005	770	1.3			-	S4	TI	115	3-103-980
1	250	250	Medical Version (M5)	0.005	780	1.3	•		-	S5	TI	115	3-103-986
3	250	250	Standard version	0.5	88	1.3			-	S1	RI	115	3-103-674

Rated current	Rated vol- tage	Rated vol- tage	Filter-Type	Lea- kage Current	Ri	Power Loss	Fusehol- der	Circuit- breaker for equipment	Surge protection	Dia- gram	Housing	Weight	Order Number
[A]	[VAC]	[VDC]		[mA]	<b>[m</b> Ω]	[W]						[g]	
3	240	48	Standard version	0.5	250	1.3		٠	-	S3	RI	120	3-103-693
3	250	250	Standard version	0.5	88	1.3			VDR	S1	RI	115	3-103-700
3	250	250	Standard version	0.5	98	1.3	•		VDR	S2	RI	115	3-103-706
3	240	48	Standard version	0.5	250	1.3		٠	VDR	S3	RI	120	3-103-709
3	250	250	Standard version	0.5	88	1.3			-	S1	TI	115	3-103-715
3	240	48	Standard version	0.5	250	1.3		٠	VDR	S3	TI	120	3-103-720
3	250	250	Standard version	0.5	98	1.3	٠		VDR	S2	TI	115	3-103-737
3	250	250	Medical Version (M5)	0.005	88	1.3			-	S4	TI	115	3-103-981
3	250	250	Medical Version (M5)	0.005	98	1.3	•		-	S5	TI	115	3-103-987
6	250	250	Standard version	0.5	30	1.73			-	S1	RI	115	3-103-675
6	250	250	Standard version	0.5	40	1.73	•		-	S2	RI	115	3-103-681
6	250	250	Standard version	0.5	30	1.73			VDR	S1	RI	115	3-103-701
6	250	250	Standard version	0.5	40	1.73	•		VDR	S2	RI	115	3-103-707
6	240	48	Standard version	0.5	60	1.73		٠	VDR	S3	RI	120	3-103-710
6	250	250	Standard version	0.5	30	1.73			-	S1	TI	115	3-103-716
6	240	48	Standard version	0.5	60	1.73		٠	VDR	S3	TI	120	3-103-721
6	250	250	Standard version	0.5	40	1.73	•		VDR	S2	TI	115	3-103-738
6	250	250	Medical Version (M5)	0.005	30	1.73			-	S4	TI	115	3-103-982
6	250	250	Medical Version (M5)	0.005	40	1.73	•		-	S5	TI	115	3-103-988
10	250	250	Standard version	0.5	25	2.64			-	S1	RI	115	3-103-676
10	240	48	Standard version	0.5	30	2.64		•	-	S3	RI	120	3-103-695
10	250	250	Standard version	0.5	25	2.64			VDR	S1	RI	115	3-103-702
10	250	250	Standard version	0.5	35	2.64	٠		VDR	S2	RI	115	3-103-708
10	240	48	Standard version	0.5	30	2.64		٠	VDR	S3	RI	120	3-103-711
10	250	250	Standard version	0.5	25	2.64			-	S1	TI	115	3-103-717
10	250	250	Standard version	0.5	35	2.64	٠		VDR	S2	TI	115	3-103-739
10	240	48	Standard version	0.5	30	2.64		•	VDR	S3	TI	120	3-103-752
10	250	250	Medical Version (M5)	0.005	25	2.64			-	S4	TI	115	3-103-983
10	250	250	Medical Version (M5)	0.005	35	2.64	•		-	S5	TI	115	3-103-989
12	250	250	Standard version	0.5	12	1.6			-	S1	RI	115	3-103-677
12	250	250	Standard version	0.5	12	1.6			VDR	S1	RI	115	3-103-703
12	240	48	Standard version	0.5	25	1.6		٠	VDR	S3	RI	120	3-103-712
12	250	250	Standard version	0.5	12	1.6			-	S1	TI	115	3-103-718

Rated current	Rated vol- tage	Rated vol- tage	Filter-Type	Lea- kage Current	Ri	Power Loss	Fusehol- der	Circuit- breaker for equipment	Surge protection	Dia- gram	Housing	Weight	Order Number
[A]	[VAC]	[VDC]		[mA]	<b>[m</b> Ω]	[W]						[g]	
12	240	48	Standard version	0.5	25	1.6		•	VDR	S3	TI	120	3-103-753
12	250	250	Medical Version (M5)	0.005	12	1.6			-	S4	TI	115	3-103-984
15	240	32	Standard version	0.5	20	1.55		•	VDR	S3	RI	120	3-103-713
15	240	32	Standard version	0.5	20	1.55		•	VDR	S3	TI	120	3-103-754
16	250	250	Standard version	0.5	8	1.55			-	S1	RI	115	3-103-678
16	250	250	Standard version	0.5	8	1.55			VDR	S1	RI	115	3-103-704
16	250	250	Standard version	0.5	8	1.55			-	S1	TI	115	3-103-719
16	250	250	Medical Version (M5)	0.005	8	1.55			-	S4	TI	115	3-103-985

### Most Popular.

Availability for all products can be searched real-time: https://www.schurter.com/en/info-center/support-tools/stock-check-distributors

20 Pcs

Packaging unit

The specifications, descriptions and illustrations indicated in this document are based on current information. All content is subject to modifications and amendments. Information furnished is believed to be accurate and reliable. However, users should independently evaluate the suitability and test each product selected for their own applications.